

Abstract

Transcriptional and epigenetic regulators shape the chromatin microenvironment and corresponding gene expression during cellular differentiation and homeostasis. Programmable modulators of transcription provide a powerful toolkit for controlling gene dosage in therapeutic applications, but a limited catalog of functional domains constrains their robustness and durability profiles, and large cargo sizes impede clinical delivery.

To address these limitations, here we perform highthroughput screening to discover novel classes of transcriptional modulators among human, viral, and archaeal proteomes and characterize their functions in a multitude of endogenous human contexts. We identify compact, potent activators from viral proteomes with exceptional robustness across silent and expressed genes in varied cell types using distinct dCas systems. Insights from predicted 3-dimensional structures and machine learning models enabled us to rationally engineer improved activators, both in potency and persistence. Notably, engineered activators achieved mitotically durable gene activation following transient delivery.

Our discovery pipeline provides a predictive rubric for the systematic development of hypercompact activators from unannotated proteomes, yielding superior efficiency and kinetics profiles that broadly expand the epigenetic editing toolkit for therapeutic applications.



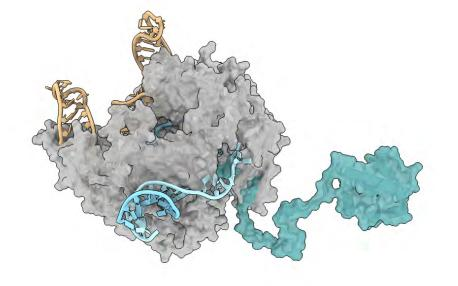
We're hiring!

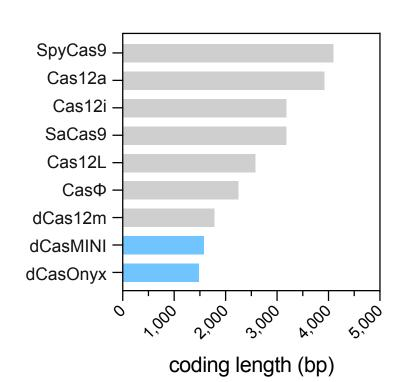


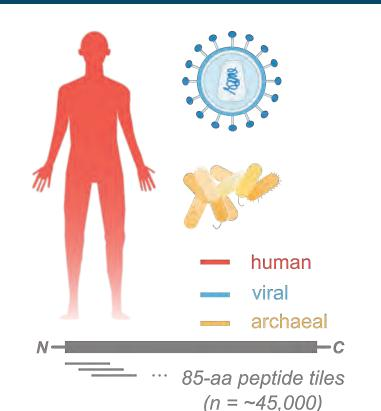
10.1101/2023.06.02.54345

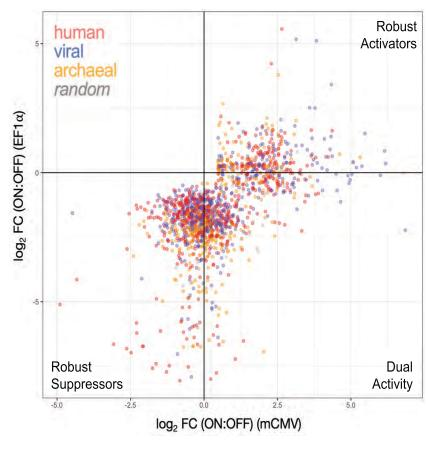
bioRχiv

Gene Expression Modulation System (GEMS) for epigenetic engineering









С	n	еH	ŀ
*	S		1
0.02012/001			ç
0.00012761			2
			1
		-	4
			-
		-	-
a crossecto		is performent	
	a survivant		

*******	a airestates	+	
4.843.96424		4.40112941	
6.01/101464			×
4,17918414			7
4.1793444/4			
p.s.e.mitael			٠
		-	
0.11117647			
10 PH 111.094			
e services;	-	4.007127941	
			¢
8.8581.5743			
		-	2
	-		
*****		-	2
0.04757046J			2
		*******	2
	A REAL PROPERTY.		1
is starting to a			1
+********	a desirated		5
	-	4.001039444	
A DATASAN	n.isonoonit	-	
		-0.011.700.011	
S. CONTRACT.	8,611,76471		
		10.0001/0.004	
-		-e priescri	
Advaluation of		4.40112141	×
10.002.012.014			2
		many shares a	

Archaeal

Control ▲▼

Discovery and engineering of hypercompact epigenetic modulators for durable gene activation

Carosso G¹, Yeo RW¹, Gainous TB¹, Jawaid Z¹, Yang X¹, Cutillas V¹, Qi LS^{1,2,3,4}, Daley TP¹, Hart D¹

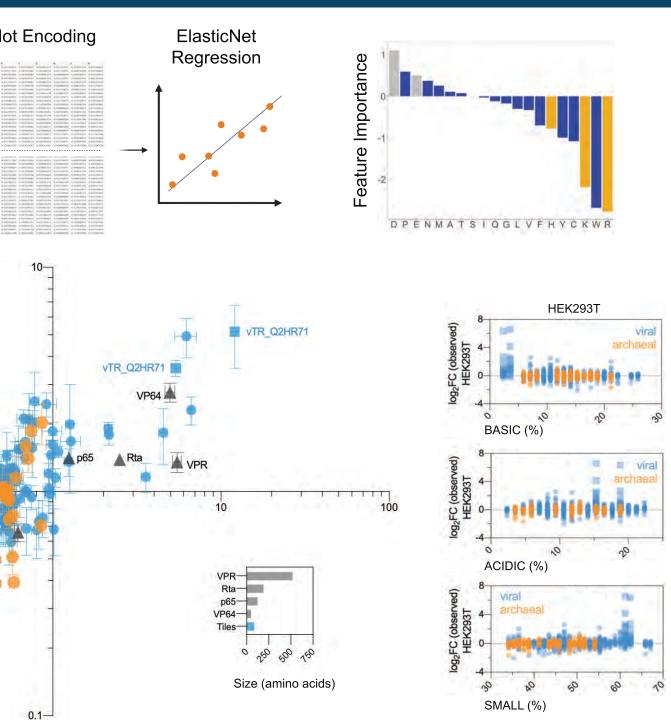
¹Epicrispr Biotechnologies, South San Francisco, CA 94080, USA ²Department of Bioengineering, Stanford University, Stanford, CA 94305, USA ³ChEM-H, Stanford University, Stanford, CA 94305, USA ⁴Chan Zuckerberg Biohub, San Francisco, CA 94080, USA

Identification of transcriptional modulators by high-throughput screening

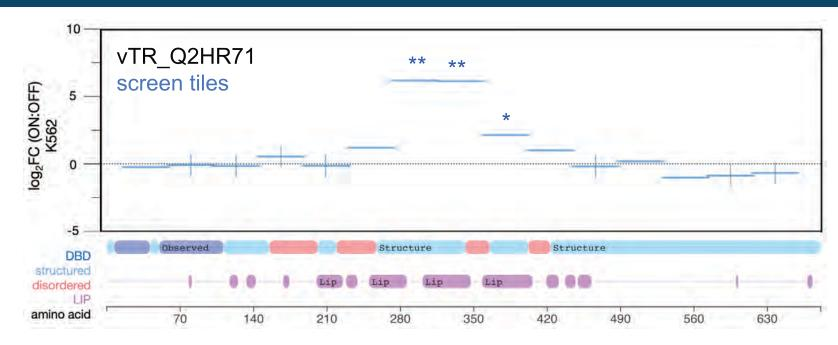
Cas12a/f PAM

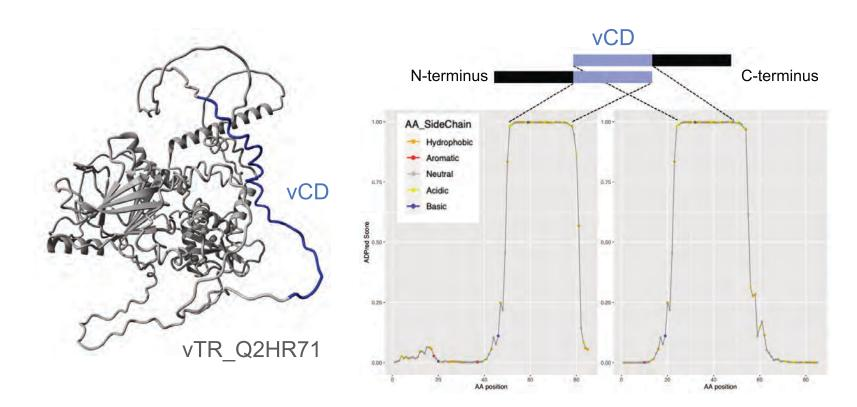
dCas-library-mCherry

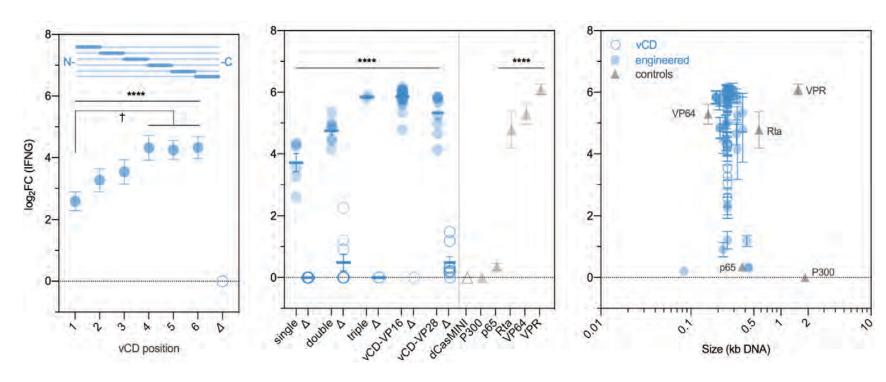
Biochemical feature importance: prediction and validation

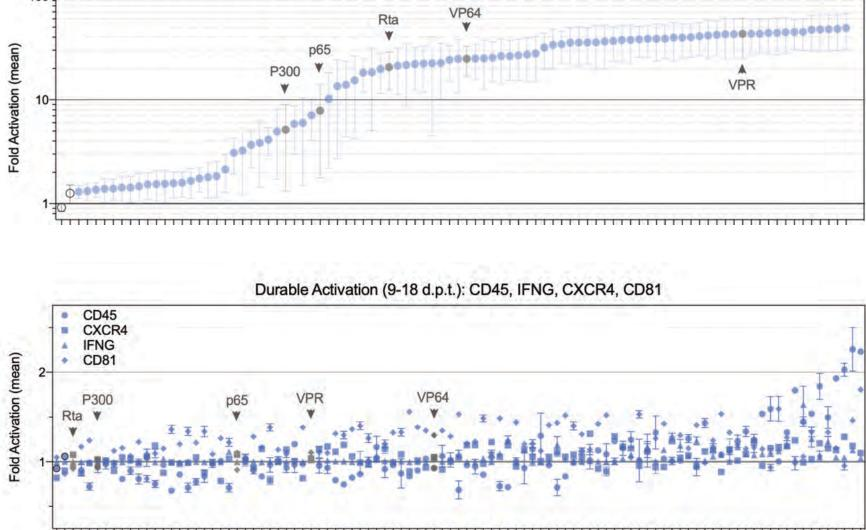


Deep learning identifies minimal domains as a basis for engineered potency





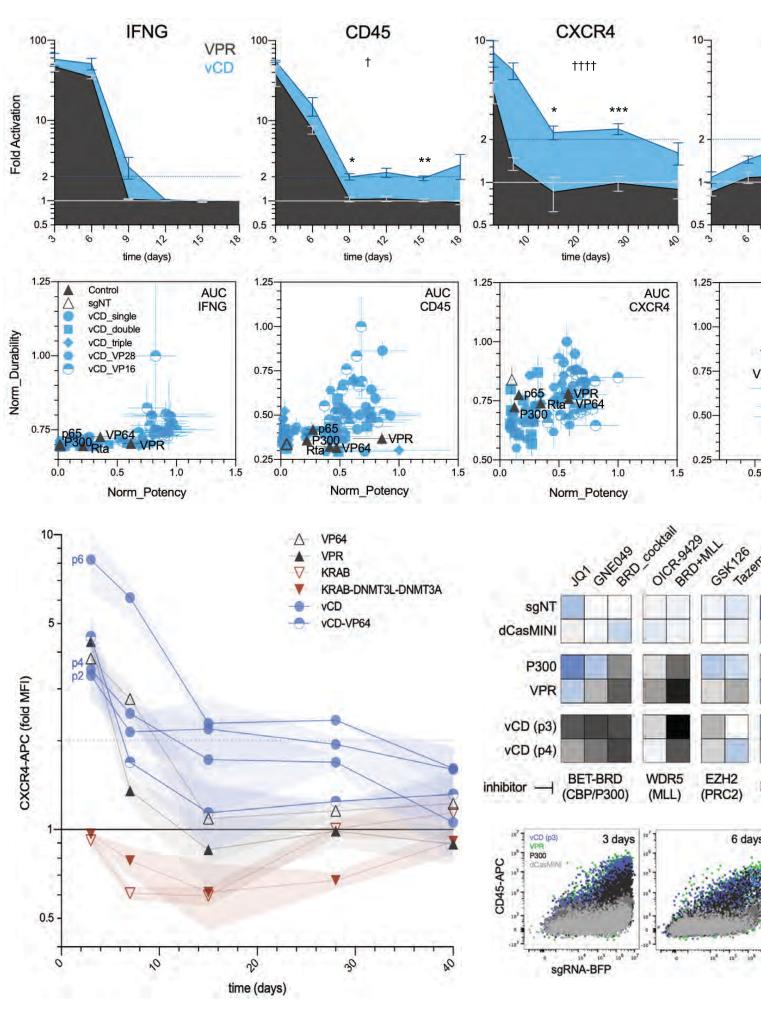




log₂FC (CXCR4-APC) t₂

Max. Activation (3 d.p.t.): CD45, IFNG, CXCR4

Durable activation by GEMS activators



Conclusions

High-throughput screening identifies known and novel transcriptional modulators from diverse species.

ML-enabled biochemical analysis provides a predictive rubric for modulator functions.

Novel activators outperform larger benchmarks in potency, context-independent robustness, and durability of activity

References

1. Xu, Xiaoshu, et al. "Engineered miniature CRISPR-Cas system for mammalian genome regulation and editing." Molecular Cell 81.20 (2021): 4333-4345.

2. Chavez, Alejandro, et al. "Highly efficient Cas9-mediated transcriptional programming." Nature methods 12.4 (2015): 326-328.

3. Sanborn, Adrian L., et al. "Simple biochemical features underlie transcriptional activation domain diversity and dynamic, fuzzy binding to Mediator." Elife 10 (2021): e68068.

